# Beadlight

# Cirrus Range/Technical Data Sheet





## **Product Description**

The Cirrus Escutcheon light is a front mounted light which features a flexible stem to allow it to be positioned as required.

## Metal finish

The light comes in the following metal finishes:

- Clear Anodised Aluminium
- Anodised Titanium
- Anodised Bronze
- Polished Nickel Plate
- Polished Gold Plate

#### Leather finish

The light comes in the following leather finishes:

- Chocolate
- Beige
- Black
- Mushroom
- Off White

Dimensions

#### Depth/451mm Diameter/78mm

### Electrical

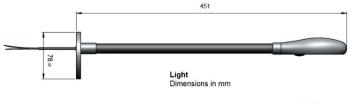
The light uses 1.2 Watts of energy and requires a 12v DC power Supply.

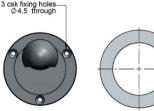
The Cirrus light is available in the following switching mode and LED colours.

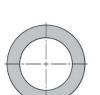
- Warm White/High, Medium, Off
- Cool White/High, Medium, Off

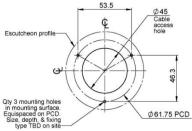
# Additional information

The Cirrus Escutcheon Mount light requires a driver for installing on a Mains voltage circuit. This driver should be installed remotely in a suitable area behind the fitting.









MOUNTING SEAT & ESCUTCHEON COVER Dimensions in mm

MOUNTING HOLE DETAILS

#### Beadlight Ltd

Unit 31B. Avenue One, Station Lane, Witney OX28 4XZ